# CARMAN CENTER FOR LEASE » TIGARD, OR



ADDRESS 15975 SW 72nd Ave in Tigard, Oregon

#### AVAILABLE SPACE

1,396 SF 3,500 SF

#### RENTAL RATE

Please call for details

### TRAFFIC COUNTS


SW 72nd Ave/Boones Ferry Rd – 15,853 ADT ('22) Boones Ferry Rd @ SW Sequoia Pkwy – 27,154 ADT ('22)

# HIGHLIGHTS

- Excellent, affordably priced retail/service space.
- Centrally located to Bridgeport, Lake Oswego, Tigard and Tualatin.
- Surrounded by active daytime employment and strong residential demographics.
- Easily accessible from I-5.



PACTRUST



Jeff Olson 503.957.1452 | jeff@cra-nw.com Kelli Maks 503.680.3765 | kelli@cra-nw.com

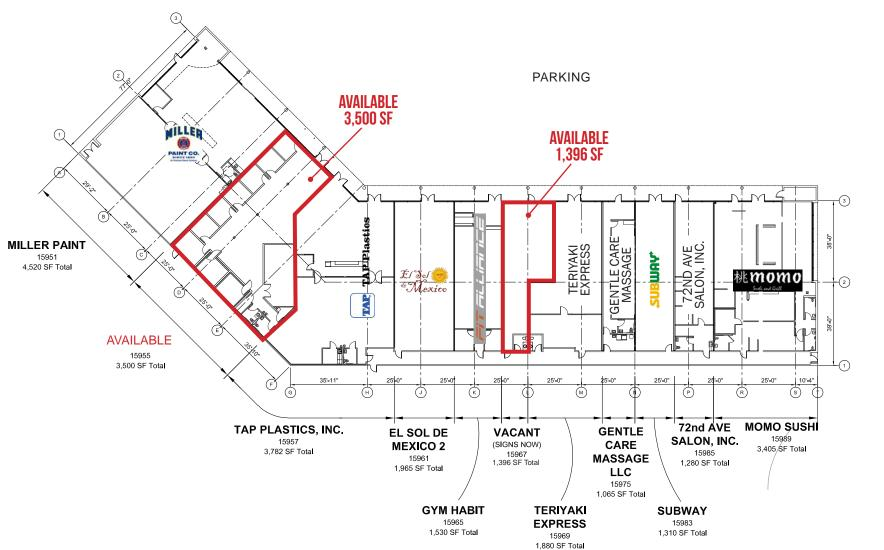
503.274.0211 www.cra-nw.com



# **CARMAN CENTER** 15975 SW 72ND AVE

TIGARD, OR

SITE PLAN



SW UPPER BOONES FERRY RD



# DEMOGRAPHIC SUMMARY

TIGARD, OR

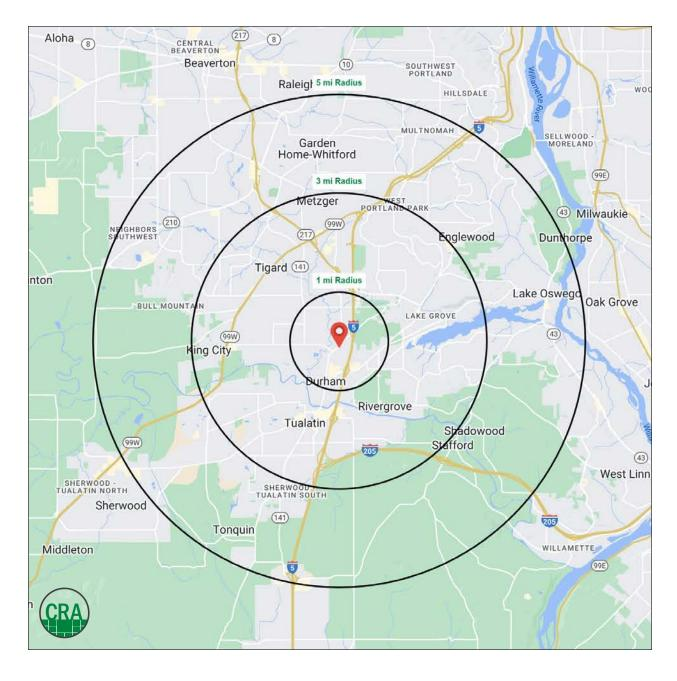
**CARMAN CENTER** 

15975 SW 72ND AVE

Source: Regis – SitesUSA (2023)	1 MILE	3 MILE	5 MILE
Estimated Population 2022	9,470	103,099	134,108
Estimated Population 2027	9,767	106,072	240,114
Average HH Income	\$130,149	\$124,852	\$132,601
Median HH Income	\$107,504	\$97,782	\$103,471
Median Home Value	\$527,417	\$563,594	\$574,246
Daytime Demographics 16+	17,562	108,644	203,519
Some College or Higher	81.7%	81.9%	83.2%



Daytime Demographics Age 16 Years or Over 3 MILE RADIUS



#### **Summary Profile**

2010-2020 Census, 2022 Estimates with 2027 Projections Calculated using Weighted Block Centroid from Block Groups



Lat/Lon: 45.405/-122.7496

Carman Center	1 mi radius	3 mi radius	5 mi radius
Tigard, OR 97224	raulus	raulus	raulus
Population			
2022 Estimated Population	9,470	103,099	234,108
2027 Projected Population	9,767	106,072	240,114
2020 Census Population	9,477	102,160	233,891
2010 Census Population	7,959	94,450	214,603
Projected Annual Growth 2022 to 2027	0.6%	0.6%	0.5%
Historical Annual Growth 2010 to 2022	1.6%	0.8%	0.8%
2022 Median Age	40.0	41.7	41.1
Households			
2022 Estimated Households	3,991	43,147	95,889
2027 Projected Households	4,316	46,459	102,599
2020 Census Households	3,977	42,423	95,102
2010 Census Households	3,219	39,630	88,204
Projected Annual Growth 2022 to 2027	1.6%	1.5%	1.4%
Historical Annual Growth 2010 to 2022	2.0%	0.7%	0.7%
Race and Ethnicity			
2022 Estimated White	76.9%	75.8%	75.6%
2022 Estimated Black or African American	1.6%	2.0%	2.8%
2022 Estimated Asian or Pacific Islander	9.3%	8.0%	8.6%
2022 Estimated American Indian or Native Alaskan	0.6%	0.6%	0.5%
2022 Estimated Other Races	11.5%	13.7%	12.4%
2022 Estimated Hispanic	10.8%	13.3%	11.5%
Income			
2022 Estimated Average Household Income	\$130,149	\$124,852	\$132,601
2022 Estimated Median Household Income	\$107,504	\$97,782	\$103,471
2022 Estimated Per Capita Income	\$54,889	\$52,334	\$54,535
Education (Age 25+)			
2022 Estimated Elementary (Grade Level 0 to 8)	2.7%	1.8%	1.7%
2022 Estimated Some High School (Grade Level 9 to 11)	3.2%	2.2%	2.1%
2022 Estimated High School Graduate	12.4%	14.1%	13.0%
2022 Estimated Some College	18.2%	20.3%	19.6%
2022 Estimated Associates Degree Only	7.5%	7.8%	7.4%
2022 Estimated Bachelors Degree Only	33.5%	31.9%	33.5%
2022 Estimated Graduate Degree	22.6%	21.9%	22.7%
Business			
2022 Estimated Total Businesses	1,601	8,307	16,481
2022 Estimated Total Employees	15,020	78,316	138,172
2022 Estimated Employee Population per Business	9.4	9.4	8.4
2022 Estimated Residential Population per Business	5.9	12.4	14.2

©2023, Sites USA, Chandler, Arizona, 480-491-1112 Demographic Source: Applied Geographic Solutions 11/2022, TIGER Geography - RS1

This report was produced using data from private and government sources deemed to be reliable. The information herein is provided without representation or warranty.

For more information, please contact:

JEFF OLSON 503.957.1452 | jeff@cra-nw.com KELLI MAKS 503.680.3765 | kelli@cra-nw.com

KNOWLEDGE

RELATIONSHIPS

EXPERIENCE



♀ 15350 SW Sequoia Parkway, Suite 198 • Portland, Oregon 97224
www.cra-nw.com 
夕 503.274.0211

The information herein has been obtained from sources we deem reliable. We do not, however, guarantee its accuracy. All information should be verified prior to purchase/leasing. View the Real Estate Agency Pamphlet by visiting our website, <u>www.cra-nw.com/home/agency-disclosure.html</u>. CRA PRINTS WITH 30% POST-CONSUMER, RECYCLED-CONTENT MATERIAL.